# Brand playbook



### Welcome to the Content 3 1 2 4 Saito brand playbook **Tone of voice Brand essence** Logo **Typography** <u>p3</u> <u>р6</u> p13 p20 Complete brand Introduction Primary logo Our typekit essence values Brand values · Secondary logo Hierarchy · Editorial voice Brand icon Examples Incorrect usage 5 7 6 8 **Colour palette Brand devices Animation** Iconography p29 p38 p25 p35 Brand colours The build Brand icons Proposal Gradient Variations Key details · Proportional usage · Incorrect usage · Incorrect usage 12 9 10 11 Offline comms Digital applications **Events Photography** p40 p48 p52 p56 · Twitter header visual Event stand visual · Business Card visuals Treatment · Youtube header visual Banner visual · Poster ad visuals This playbook offers comprehensive · Podcast tile Lanyard visual Billboard visual guidelines for deploying Saito's brand · PowerPoint sample slides identity in a variety of contexts: online, · Conference presentation

Saito brand playbook

in print, and at events.

# 1. Brand essence

# Brand essence

# 1. Purpose

We are here to build the foundations of a better internet... and by extension, a better world.

# Why we are doing this

Saito offers a new vision of what the internet could and should be. We are building a permissionless, open access blockchain network: one with the capacity to support vast, data-intensive applications. The established blockchain networks are strangled by their own flawed models. They simply cannot scale — but Saito can. And when it does, it will give people the freedom and the platform to do incredible things.

Why are we doing this? To stop other people's business models from holding us all back. To make real the dream of what the internet once promised to be. To restore the joy to our life online. Because we can. Because we must.

And so we will.

# 3. Challenges

Who and what we are up against

At present, our single greatest challenge is the need to establish our credibility.

No-one knows about us or the boldness of our ambitions. We must communicate our vision clearly and compellingly: people must know that our model works, that our plans are possible, and that we have what it takes to make them happen.

In short, the world must buy into us and our idea if we are to succeed.

Other challenges exist. The blockchain has had a difficult childhood — too many exaggerated claims, false starts, and dishonest ICOs. This has led to an understandable skepticism of blockchain projects, which we must work to overturn.

# 2. Objectives

We must build a movement of optimists who share our dream.

# What we want to achieve

Without users, Saito is nothing. But the more people who join the network and build upon it, the more powerful it becomes — to the benefit of all.

So in immediate terms, our goal is to establish a community that believes in our vision and our values: one that collectively creates an online space where we can do what we want to do and be who we want to be.

## 4. Audience

We must find our evangelists.

# Who we are aiming at

Our immediate need is to attract early adopters: advocates for our network, our model, and what we want to do.

These are the people who will help others to see the true potential in what we're doing and persuade them that the dream is within our collective reach.

# Brand essence

# 5. Approach

# How we will do this

Our success depends on developing and building Saito — as a network, as a platform, and ultimately, as a movement. Participation and community are integral to Saito. Our design is open source for a reason.

We must strive to build and spread our vision in every way possible. Through the proliferation of our core ideas, we'll draw more people to the network — increasing its power and visibility with snowballing momentum.

To seed our ideas in the public domain, we must create an unceasingly positive brand. This will personify our radical thinking and unwavering self-belief, giving voice to our vision.

## **7. USP**

# What makes us special

The key factor that sets us apart is our focus on fundamentals. A house built on sand won't stand for long, no matter how much you prop it up. Our approach looks to first principles and builds from there, setting the foundations for a new, revitalised blockchain network.

Our methodology and reasoning are born of our determined approach and outsider status. We view things from a progressive perspective; we're happy to challenge cherished beliefs in the pursuit of a simple and elegant solution — one that works to help people.

## 6. Position

# How we wish to be perceived

## Revolutionary

We are the super transcendent force that will transform how people use the blockchain and the internet — and in the process change the world.

### Honest

The open transparency of our model reflects our principles and our sincere intentions. We're a trustworthy movement in a space where people have grown jaded.

## Big dreamers

We're out to empower people via grand ambitions.

# 8. Story

# What we want people to remember

If you want a better blockchain, you mustn't be afraid to dream a little bigger.

The promise and true potential of the blockchain remains unfulfilled — but it's not too late. Saito is the platform that will free the blockchain from its current limitations, ushering in a new digital era.

First, there was Bitcoin, then there was Ethereum. Now there is Saito.

# 2. Tone of voice

# Tone of voice

# Introduction

Our tone of voice defines how we express ourself. It conveys our brand personality, our values and our vision.

By deploying a cohesive voice across all channels we ensure that our audience has a consistent understanding of who we are and what we stand for.

We have one voice, no matter how or where we communicate with people. What we have to say will vary; the way in which we say it should not.

Tone of voice	Brand values			
		We believe in		So we are
		Transforming the blockchain	<b></b>	Visionary and inspiring
		Honesty and transparency	<b></b>	Open and accessible
		Dreams and grand ambitions	<b></b>	Empowering and supportive
		Building a movement	<b></b>	Collaborative and inclusive

Tone of voice	Editorial voice		
		Our editorial voice conveys our values and ambitious vision. We're offering a future of what the internet could and should be. To make it happen, we're building a movement of optimists who share our dream.	As a highly <b>knowledgeable</b> , team we want to help people better understand the world by <b>sharing our wisdom</b> . We must convey this with <b>honesty</b> and <b>clarity</b> — never arrogance. When daring is required, we should also be <b>empathetic</b> and <b>respectful</b> .
		We must lead with the <b>positive</b> and communicate our mission <b>enthusiastically</b> , <b>compellingly</b> , and <b>clearly.</b> We aim to inspire people and want them to know about the boldness of our ambitions.	For Saito to succeed, <b>participation</b> and <b>community</b> are integral. We are seeding our ideas in the public domain; for them to take root, we must be <b>encouraging</b> and <b>inclusive</b> .
		We are <b>open</b> and <b>accessible</b> , and what we say must reflect this. We want people people to know that our model works, that our plans are possible, and that we can make them a reality.	Saito's editorial voice is <b>clear</b> , <b>positive</b> , and <b>knowledgeable</b> . Correctly applied, it conveys that we are <b>optimistic</b> , <b>trustworthy</b> , <b>visionary</b> and <b>collaborative</b> .

Tone of voice

# **Examples**

## **Twitter**

Twitter post before...

Our post on eliminating 51% attacks in Bitcoin without using POS. Intended as a way to get people thinking about the less-familiar techniques that Saito uses by putting them in a more broadly understood context. Feedback welcome.

Twitter post after...

Eliminating 51% attacks in Bitcoin without using POS? It's possible, and we'll show you how. This post will help you understand the progressive techniques that Saito uses by framing them in a more familiar context. We welcome your thoughts.

## Why it works:

- · Leads with the positive
- · Sharing knowledge
- · Helps understanding in clearer terms
- · Inclusive and collaborative
- · Inviting participation

# Tone of voice

## **Examples**

## **Facebook**

Facebook post before...

Saito is a blockchain designed to process terabytes of data every day, enough to decentralize everything from micropayments to email and social networks. In the future, Saito will even offer a decentralized alternative to the Lightning Network for off-chain bitcoin payments!

Join the Saito team for a working demo of truly scalable blockchain applications, and a back-and-forth discussion on where this takes us as a community. Participants should note that this is a tech meetup and not an ICO pitch. This event is free of charge and refreshments will be served. We hope to see you there!

Facebook post after...

Saito is a scalable blockchain that can process terabytes of data every day. Our network has the power to decentralize everything from micropayments to email and social platforms. The possibilities are endless.

Want to see for yourself? Come to our tech meetup on [date].

The Saito team will offer a working demo of truly scalable blockchain applications. We'll also be discussing where this progress could take us as a community.

This event is totally free of charge — and it's a friendly meetup, not an ICO pitch! So, please do join us for a drink and a chat. We'd love to see you there.

## Why it works:

- · Leads with the positive
- · Clear and succinct
- Sharing knowledge
- · Helping others to understand
- · Inclusive and collaborative
- Inviting participation
- Something to benefit everyone

Tone of	
voice	

# **Examples**

\_

## Medium

Why it works:

- · Bold and assertive
- Authoritative but inclusive
- · Clear, simple and succinct
- · Shares knowledge
- Invites participation
- Information for everyone's benefit

Medium post before...

Blockchain Myths #2-A Blockchain is a Permanent Ledger

Building a better Blockchain—Untangling the Myths—Myth 2

In our second post in this series, we address the idea that a blockchain must be a permanent ledger. This is close to a truism in the blockchain community, but, it is not actually true. This post discusses two arguments for the necessity of chain permanence.

Medium post after...

Blockchain Myths #2—A Blockchain is a Permanent Ledger

Building a better Blockchain: Untangling the Truth (Part 2)


Our second post in this series confronts one of the oldest myths in the space: that a blockchain must be a permanent I edger. Here we'll dissect two common arguments for the necessity of chain permanence — and in the process, we'll demonstrate a new way forward.

# 3. Logo



The Saito logo is the overarching brand marque. It is made up of the brand icon — the Impossible Shape — and the Saito wordmark.

The wordmark should never be deployed in isolation. It should only ever be seen alongside the brand icon.



The secondary logo is for use on coloured or photographic backgrounds.

This is a simplified line drawing of the Impossible Shape, locked up with the Saito wordmark and set in white.

It may also be set in black on white when scaled below 40mm for legibility.

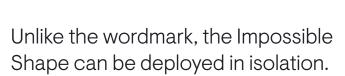


Saito

The logo can also be stacked in a centered vertical arrangement.
This allows flexibility across different applications.


# **Brand icon**


# The Impossible Shape



The gradient-coloured option can be used on white backgrounds. The secondary icon, drawn in white lines, can be used on coloured backgrounds.

The Impossible Shape is also for use where smaller applications are required. It can be used for profile photos, a favicon, or page detail.





# Exclusion zone and minimum size

Whether you're using the horizontal or the vertical arrangement, the logo should always be given adequare surrounding space.

We recommend allowing a space on all sides that is equivalent to the size of the Impossible Shape itself.

The full colour logo should always be scaled to measure at least 40mm across for horizontal arrangements, or 25mm for vertical arrangements.

If you must scale below this minimum size, please use the monochrome Cyber Black version of the logo instead.

The monochrome Cyber Black logo should only ever be used when scaling below the minimum size on white backgrounds.

The monochrome logos should be scaled to measure at least 20mm across for horizontal arrangements and 12mm for vertical arrangements.

# Logo placement





# Minimum logo size









# Incorrect usage

The Saito logo should never be compressed, stretched, altered or otherwise manipulated.

If the size of the logo needs to be modified in any way, be sure to scale the height and width of the artwork proportionately.

- 1. Do not change the font of the logo.
- 2. Do not add drop shadow.
- 3. Do not rotate the logo by any degree.
- 4. Do not use unapproved colours.
- 5. Do not add additional components.
- 6. Do not stretch the logo.
- 7. Do not place the primary logo against coloured backgrounds.
- 8. Do not put the secondary logo on unapproved colours.
- 9. Do not use the Saito wordmark on its own.

1



2



3





5



6



7



8



9

Saito

# 4. Typography

The Saito typekit uses just one sans serif typeface: Visuelt.

This has been chosen for its ability to flex across multiple levels of messaging, from headlines to small labels.

It's a clean, humanist sans typeface, one that has strong geometric features. This compliments the hexagonal core that underpins the Saito brand.

# Saito

This same font has been used to create the Saito wordmark, set in Visuelt Bold.



abcdefghijklmnopqrstuvwxyz 1234567890

# Visuelt Bold Visuelt Medium Visuelt Medium Italic Visuelt Light

# Hierarchy

We have set specific rules for four levels of type hierarchy. In each case, the font has been balanced to deliver the messaging in its clearest form.

When designing for any application, we recommend applying the stylings outlined on this page.

Where type styling is limited, e.g. tracking/leading isn't customisable, please refer to the type sizes for guidance.

## Large Headline

Visuelt — Bold 90pt Tracking: 0 Leading: 90pt Optical

# Saito offers anew vision

### Small headline

Visuelt — Medium 50pt Tracking: 0 Leading: 50pt Optical

# We're out to empower people via grand ambitions

## Standfirst

Visuelt — Light 40pt Tracking: 0 Leading: 44pt Optical

# We are here to build the foundations of a better internet

## **Body copy**

Visuelt — Light 14pt Tracking: 0 Leading: 18pt Optical The promise and true potential of the blockchain remains unfulfilled — but it's not too late. Saito is the platform that will free the blockchain from its current limitations, ushering in a new digital era.

## Small caption / CTA

Visuelt— Medium Italic 22pt Tracking: 0 Leading: 26pt

# Now there is Saito

abcdefghijklmopqrstuvwxyz 1234567890

# Work Sans Bold Work Sans SemiBold Work Sans Regular

When working with Google Suite appslications, where Visuelt isn't available, we recommend using Work Sans as the alternative.

# **Hierarchy (Google Suite)**

We have set specific rules for four levels of type hierarchy. In each case, the font has been balanced to deliver the messaging in its clearest form.

When designing for any application, we recommend applying the stylings outlined on this page.

Where type styling is limited, e.g. tracking/leading isn't customisable, please refer to the type sizes for guidance.

### Large Headline

Work Sans — Bold 90pt Tracking: -10 Leading: 90pt Optical

# Saito offers a new vision

### Small headline

Work Sans — SemiBold 50pt Tracking: -20 Leading: 50pt Optical

# We're out to empower people via grand ambitions

### Standfirst

Work Sans — Regular 40pt Tracking: -30 Leading: 44pt Optical

# We are here to build the foundations of a better internet

## **Body copy**

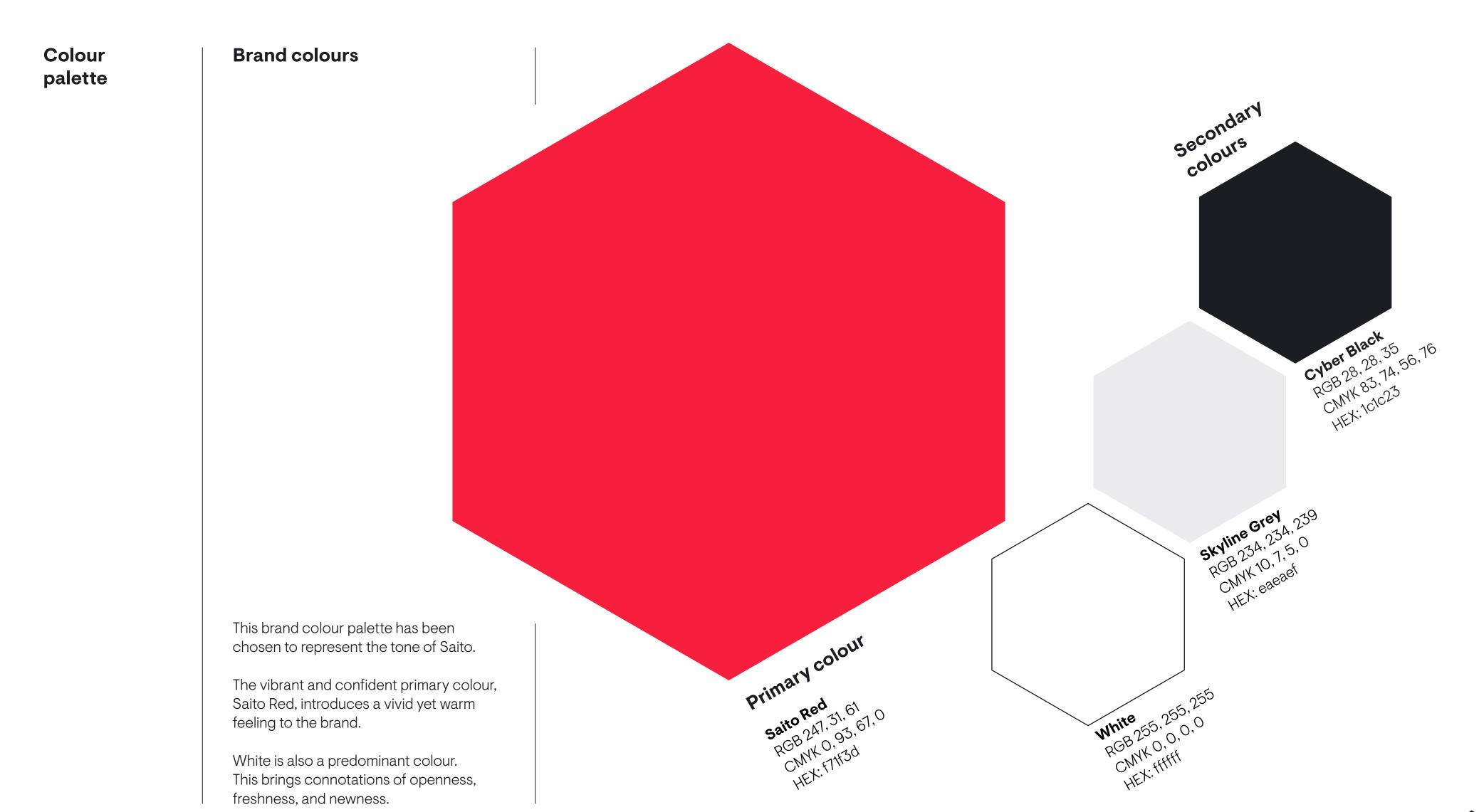
Work Sans — Regular 14pt Tracking: -30 Leading: 18pt Optical The promise and true potential of the blockchain remains unfulfilled — but it's not too late. Saito is the platform that will free the blockchain from its current limitations, ushering in a new digital era.

## Small caption / CTA

Work Sans — SemiBold (italicised) 22pt Tracking: 0 Leading: 26pt

## Now there is Saito


# 5. Colour palette



Colour palette	Proportional usage	Saito Red		White
			Cyber Black	Dreamscape
	There is a proportional rule to help			
	guide the use of Saito colours.  At least 50% of any given application should use colour. This could be the			
	Saito Red, Cyber Black, or the Dreamscape gradient.  The remaining 50% should then be split			Skyline Grey
Saito brand playbook	between remaining brand colours, with an emphasis on White to create openness and space.			

Incorrect usage









3


headline




headline

- 1. Do not use the Dreamscape colours indivually.
- 2. Do not create a gradient with an alternate colour palette.
- 3. Do not use Saito Red text on Cyber Black background.
- 4. Do not use unapproved colours.
- 5. Do not apply transparency or tint the colours.
- 6. Follow the colour proportion to recreate Dreamscape.









# 6. Brand devices

The Dreamscape **Brand** devices gradient This is the brand gradient, Dreamscape. Dreamscape can be used on its own, or with the prism overlaid on top.

# Brand devices

# The Dreamscape gradient



**Dark Red**RGB 232, 0, 30
CMYK 0, 99, 91, 0
HEX: e8001e



Pink RGB 233, 142, 175 CMYK 4, 56, 10, 0 HEX: e98eaf



Pale Yellow RGB 233, 206, 147 CMYK 10, 19, 49, 1 HEX: e9ce93

Dreamscape is made up of six colours, but these colours should not be used alone.

Colours should fluidly blend into one another. Take care to not create banding lines.



Magenta RGB 247, 0, 155 CMYK 5, 90, 0, 0 HEX: f7009b



**Saito Red** RGB 247, 31, 61 CMYK 0, 93, 67, 0 HEX: f71f3d



Orange RGB 255, 130, 53 CMYK 0, 60, 81, 0 HEX: ff8235


# Brand devices

# Brand backgrounds


The build



The prism itself is a gradient version of the brand icon, and is only ever used to create these dynamic and vibrant backgrounds.



# Background example




# Brand background

# **Variations**

By playing with scale a variety of unique backgrounds can be created. The gradient adds an element of movement to the shapes and dividing lines that are created when cropping into the prism.

These backgrounds should be used for hero visuals, cover slides and profile headers.



# Brand background

# Incorrect usage

- Don't reveal the whole prism shape; just use crops.
- 2. Avoid awkward crops.
- 3. Don't apply the prism to solid colour backgrounds only the Dreamscape gradient.









**Brand pattern Brand** devices The brand pattern can be used in full colour with the Dreamscape gradient, or as a simple black line pattern for detail. 36

## 7. Iconography





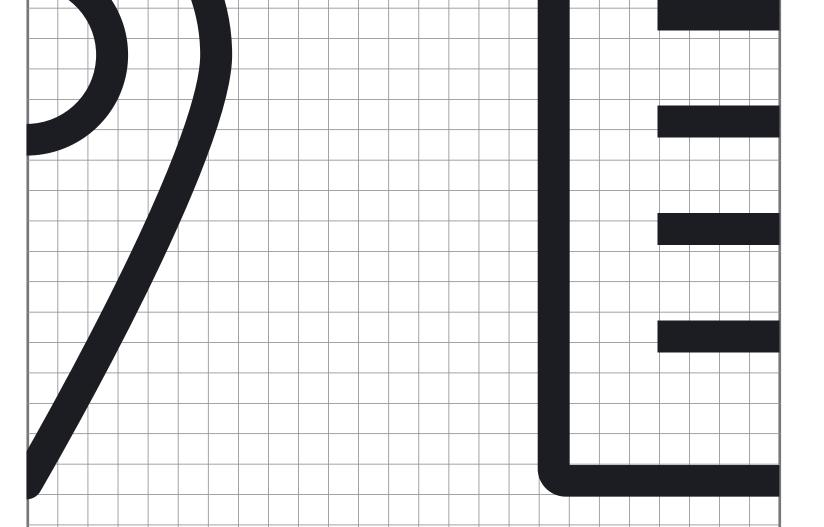


Icons can be used in identification, description or classification of Saito features. They are simple illustrations that can be used at small scale across solid colours, the dreamscape gradient or white backgrounds.

The examples on the right are indicative of the style and shape that the Saito iconography style should adopt, helping to build a broader visual language.

Iconography **Key details** 

Stoke width: 2pt Icon size: 40x40 px



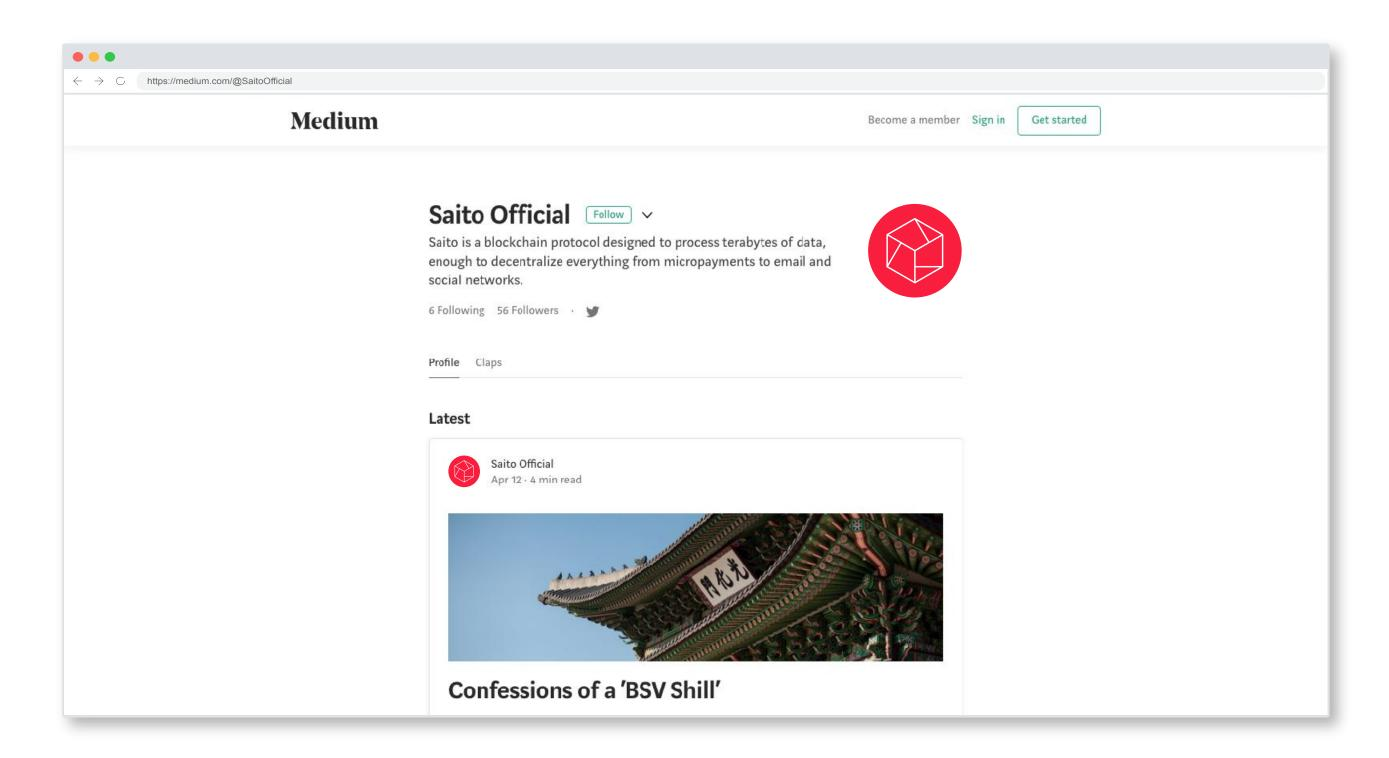
When drawing Saito icons, the important thing is to keep to a basic grid.

Aim to create shapes that are clear and simple. This will ensure they can be easily understood when used on a small scale.

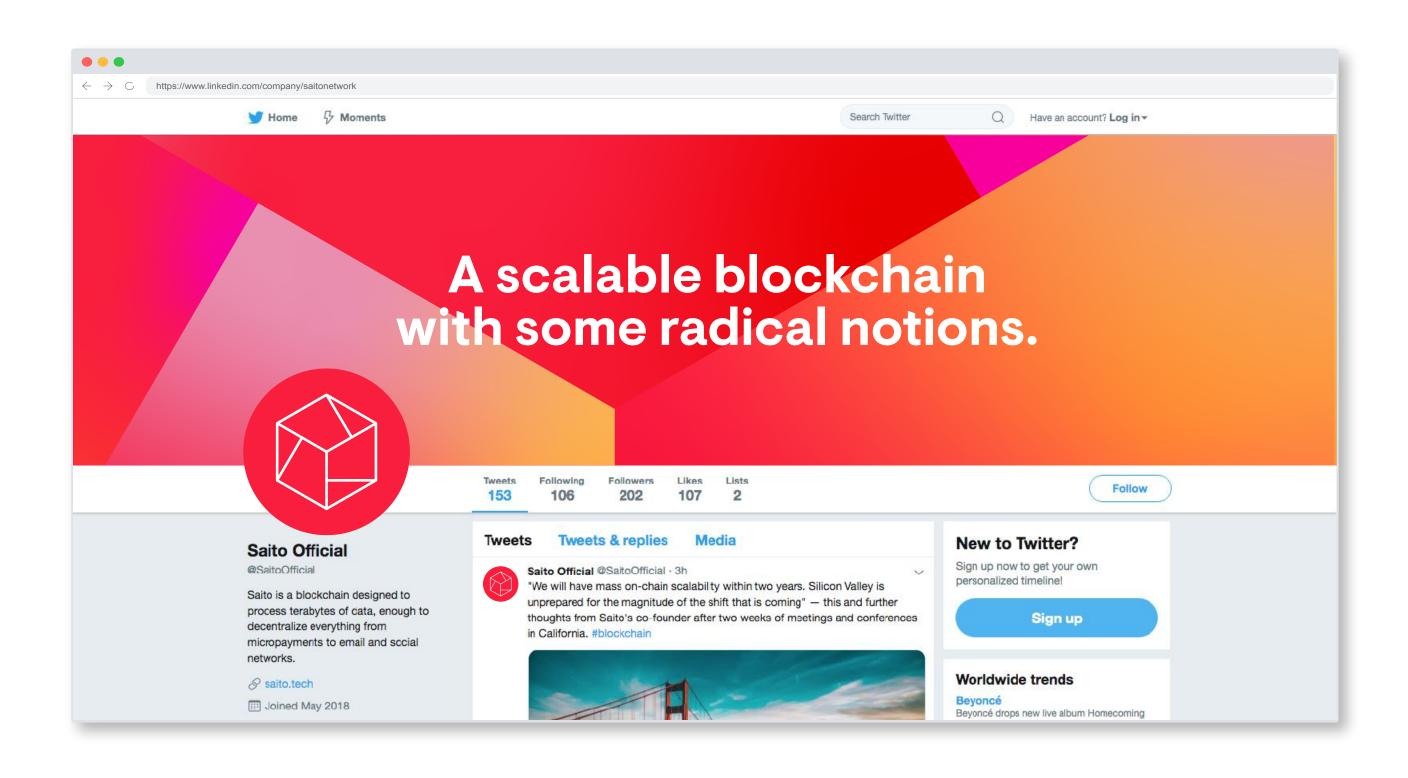
# 8. Animation

Animation	Intro and loading bar		
	Building upon the geometric shapes and tessellation in the branding, adaptive animations could be used to add personality and dynamic intrigue to web design and loading states.		
	This would create a sense of digital connectivity, reflecting the Saito network.  Smooth transitions depict shapes drawing and moving into one another, creating the Saito brand icon.		

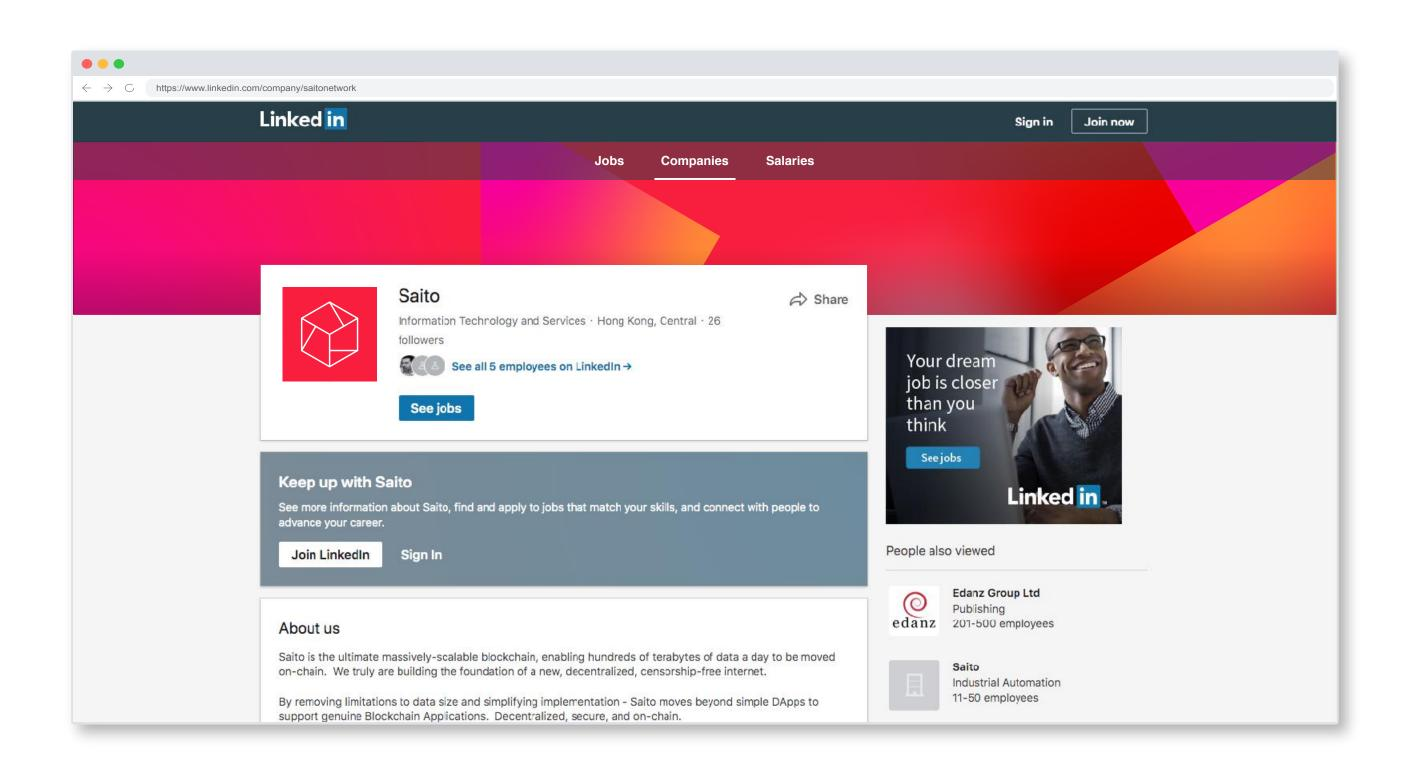
## Medium header



### Twitter header

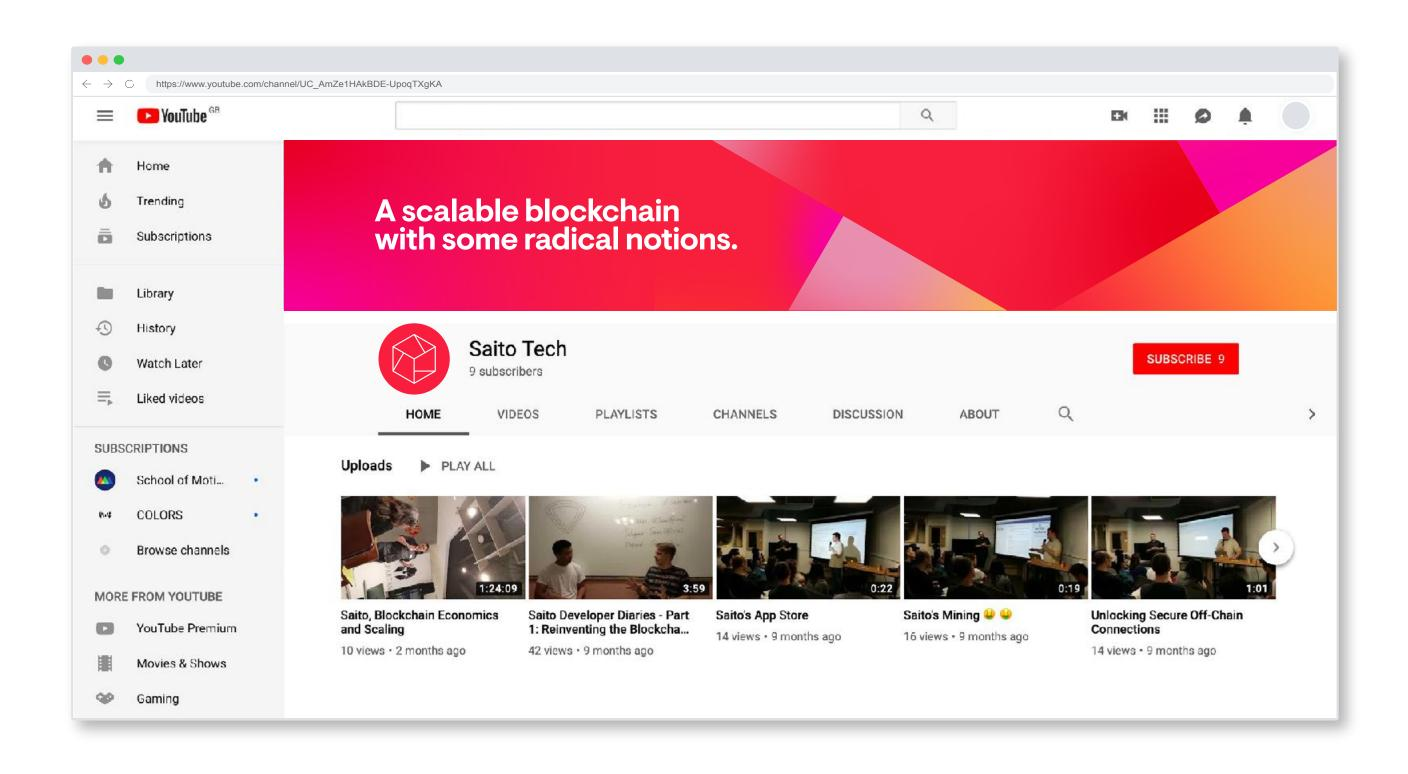



## Linkedin header



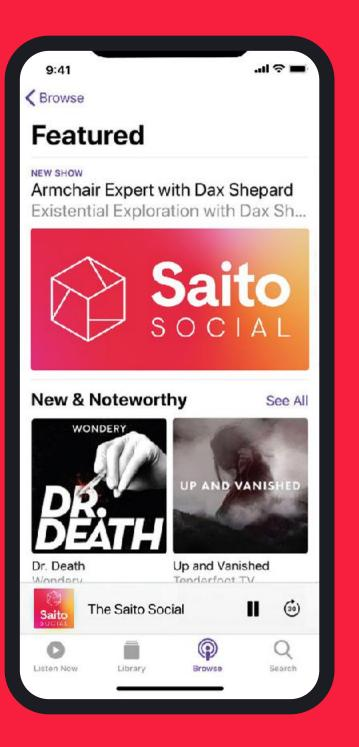
Saito brand playbook

## YouTube header









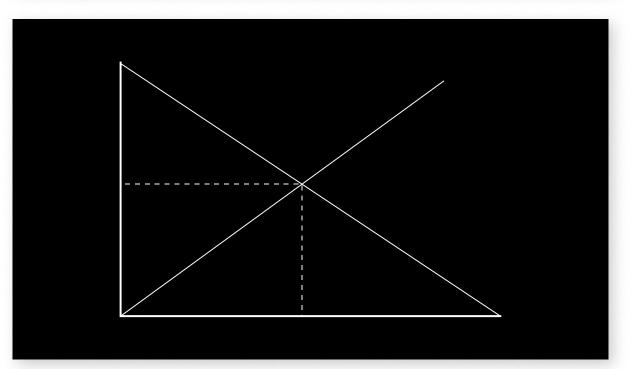
## PowerPoint sample slides

## Proof of Transactions Saito

## Proof-of-Transactions is Bitcoin-Class

Attack Type	Solution	Attack Type	
Chain-Reorganization	Make reorganisation attacks expensive and risky	Burn Fee	
Fee-Recycling	Prevent any user from monopolizing revenue	Golden Ticket	
Governance	Prevent introduction of vulnerabilities from changes to consensus settings	Economics	





## A Three Player Game:

- Every transaction gets an optional paysplit vote
- Transactions cannot be included in blocks which vote against their paysplit preference
- This subtly adjusts the resources available to full-nodes and miners in their battle over paysplit, shifting the equilibrium gradually towards cheaper bandwidth or higher difficulty

## **The Golden Ticket System**

- Nodes that produce blocks no longer "receive tokens"
- In fact, no-one can predict who will get paid
- But long-term distribution reflects contribution to network

Conference presentation



## 10. Events



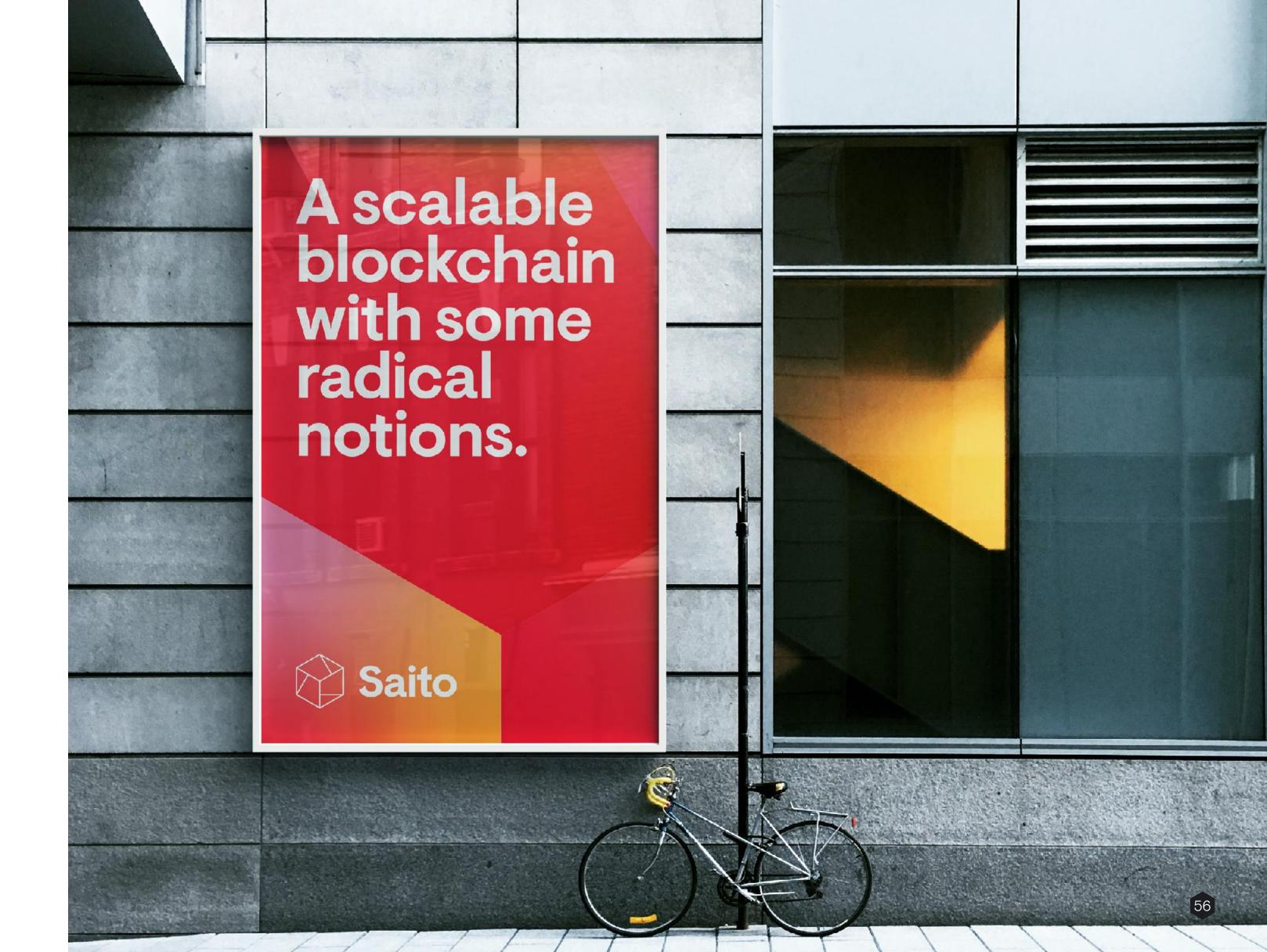


# 11. Offline comms

Business card



**Poster** 





## 12. Photography

## **Photography**

### **Treatment**


When selecting photography to use for the Saito brand, please consider the following guidance.

Try to use photography that feels authentic rather than staged. Capturing people in the way they naturally act will help the image to feel genuine.


The same rules go for images of objects or environments: the less orchestrated they feel, the better.

To make stock photography more ownable for Saito, a gradient overlay can be used to add a distinctive element. This will help imagery to stand out on social platforms and creates consistency across multiple photos.

This treatment is a simple overlay that can be applied within Photoshop.







## Thanks



